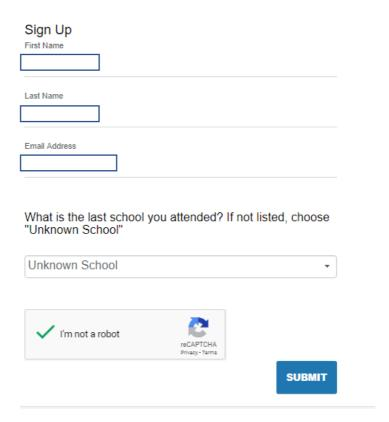
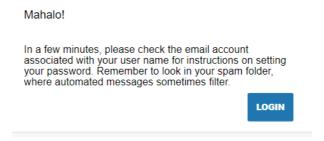


ACCOUNT SETUP

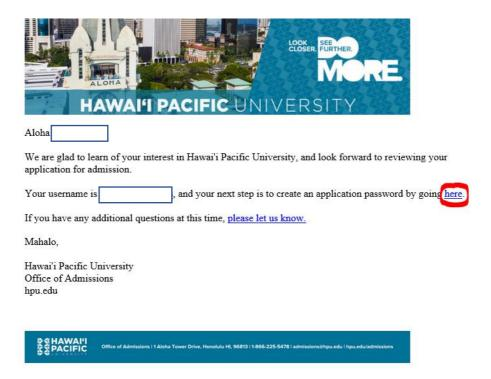
- I. Go to the Sign-Up page for the Admissions Application: www.hpu.edu/app and fill out your information:
- First Name: Should match the "Given Name" section of your Passport
- Last Name: Should match the "Surname" section of your Passport
- Email Address
- What is the last school you attended? If not listed, choose "Unknown School": International schools do not appear in this section, so type in: "Unknown School"
- **reCAPTCHA**: (Checkmark) "I'm not a robot" Filling out all information should make a "Submit" button appear on the bottom-right corner; click it to continue.



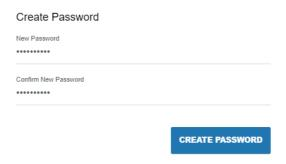
- II. Email Verification:
- Once you have submitted your Sign Up details, you will receive the following prompt:



- Check your email inbox for an email from Hawaii Pacific University's Admissions Office to set-up your application passport, and click the link to do so:

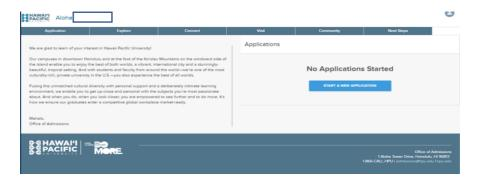


 By clicking the link, you will be redirected back to the Admissions Application website's Create Password page.



Your password must include letters and numbers.

- By clicking "Create Password", you will be brought to the Admissions Application portal.



3

NEW APPLICATION

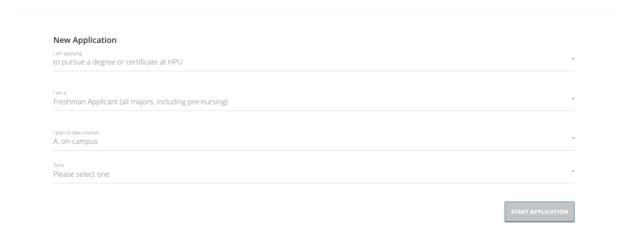
I. Click the "Start a New Application" on the right-hand panel of the portal.



II. Select your application type, you have two options: Undergraduate Application (for Bachelor's-level students) or Graduate Application (for Master's-level students).



III. Click the "Start Application" for the appropriate application type; you want to attend on, while at HPU. A series of questions will be prompted:



Degree applicants need to select:

- Applying "to pursue a degree at HPU"
- A "Freshman applicant (all majors)"
- And planning to take courses "on-campus"
- The term can be either **Spring 20xx** or **Fall 20xx**

_

1. Personal Information (compulsory fields):

- The student's **First Name** and **Last Name** must match to the name listed on passport.
- Citizenship would be "Other (Non-US)"
- Date of Birth
- Legal Sex: "Male" or "Female"
- Country of Citizenship: Select the country from a drop-down list
- Is English your first language? "No"

2. Mailing Address and Contact Information (compulsory fields):

- Mailing Address
 - o **Country:** Select the country from a drop-down list
 - Street address
 - City
 - Postal Code
- Is your permanent address different from your mailing address?: "Yes" or "No"
- **Phone Number & Cell Phone Number:** For international phone numbers, please enter + followed by the country code, city code and phone number

3. Application Information (compulsory fields):

- What is your intended major?: Select the country from a drop-down list If you are unsure about which program you want to choose, please pick **Undeclared**.
- Have you previously applied to HPU? "Yes" or "No"
- Do you intend to enroll full-time or par-time? "Full time"
- Do you plan to reside on campus? "Yes" or "No"
- **Do you plan to apply for financial aid?** "No" (Only availably to US citizens. International students are considered for other merit-based scholarships.
- Are you working with an educational agent?:

[If YES, select agency name in the drop-down]

- Have you ever been responsible for a disciplinary violation? "Yes" or "No"
- Have you ever been adjudicated of a felony or other crime? "Yes" or "No"

4. Parent information (compulsory fields):

- Parent or Guardian First name
- Parent or Guardian Last name
- Parent or Guardian Relationship

5. High School Information

• High School Name

If the following message appear "We are unable to match your High School/Secondary School in our database" = Please enter your school name, state/province, country.

- Did you or do you anticipate graduating from high school? "Yes" or "No"
- "Upload an unofficial transcript, if available". [upload an unofficial transcript, must be in PDF form].
 - 6. College Experience
- Have you ever taken coursework at or in partnership with a college or university?
 'Yes' or "No"
 - 7. Extracurricular Experience (Optional)
 - 8. Letter of Recommendation (Optional)
 - 9. Honours and Scholars Program (Optional)
 - 10. Essay (Optional)
 - 11. Additional Information
- Do you have a fee waiver code? "Yes" or "No"

Once you have completed your application and all sections indicated in the left-hand panel are green, click on the "Review Your Application" button on the top right corner.

You should now be able to click "Submit Your Application", once you are redirected back to the application page.

Verify & Submit

Select the box 'I verify all is true and correct' and sign electronically to agree that Hawaii Pacific University could securely store your data.

If you want to send any additional supporting documents or have any questions please contact international@hpu.edu